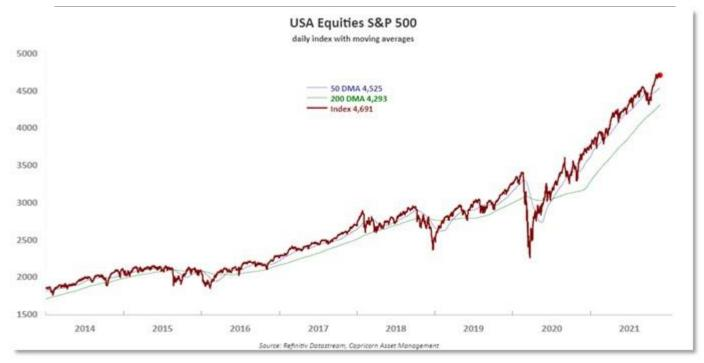


Market Update

Wednesday, 24 November 2021



Global Markets

Share markets were jittery in early Asia on Wednesday as trading was buffeted by a step-up in U.S. Treasury yields as well as volatile oil prices in the face of price-cooling moves by the United States and other nations. MSCI's index of Asia-Pacific shares outside Japan slid 0.24%, while Japan's benchmark Nikkei stock price index fell 1.13%, as it returned from holiday and caught up with global falls the day before.

Oil steadied a day after rising 3% to a one-week high, even after the U.S. said it would release millions of barrels of oil from strategic reserves in coordination with China, India, South Korea, Japan and Britain to try and cool prices after repeated calls for more crude failed to sway OPEC+ producers. Brent crude futures reversed early losses to rise 0.15% to \$82.43 a barrel and U.S. crude futures rose 0.33% to \$78.76 a barrel.

"There's a lot going on at the moment," said senior Asia economist Carlos Casanova at Swiss private bank UBP. "10-year yields are rising, and the U.S. dollar is strong, which is a little bit disruptive for

Asian markets as a lot of the currencies (apart from the Chinese yuan) will depreciate and there will be some outflows on the back of widening real rate differentials." However, "Chinese asset classes have been holding up relatively well," he said, attributing the strength to the People's Bank of China removing several hawkish references from Friday's quarterly monetary policy statement, indicating central bank support later this year or early next, "which will provide a floor for equities."

Overnight, yields on 10-year U.S. Treasury notes rose more than 5 basis points to as high as 1.684% while yields on 30-year Treasury bond gained 6 basis points. Two-year U.S. Treasury yields slipped having touched their highest level since March 2020 on Monday.

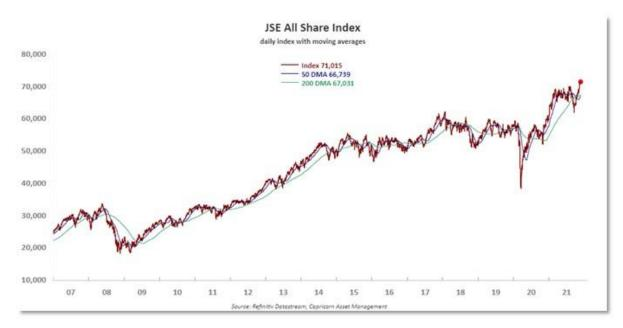
"There's a risk that the Fed may speed up tapering (of its bond-buying stimulus programme) and that in turn means the timetable for tightening may be brought forward, contributing to the stronger dollar," said currency strategist Sim Moh Siong at Bank of Singapore. Investors will be scrutinising the minutes of the U.S. Federal Reserve policy committee's November meeting to be published later in the global day for signs that the pace of tapering could accelerate.

Non-interest bearing gold which had reacted poorly to the rise in Treasury yields, recovered a little. The spot price was last at \$1,794 up 0.2% but still close to Tuesday's two-week low.

Major currencies are largely trading based on market expectations of central banks' interest rate normalisation schedules. New Zealand's central bank lifted interest rates for the second time in as many months on Wednesday, driven by rising inflationary pressure and as an easing of coronavirus restrictions supported economic activity. However, with markets having been open to the possibility of a larger hike, the New Zealand dollar wobbled on the news before ending marginally weaker at \$0.6928.

Next on the agenda in Asia is the Bank of Korea (BOK), which has its policy meeting Thursday. All but one of 30 economists in a Nov. 15-22 Reuters poll predicted the BOK would raise its base interest rate by 25 basis points to 1.00%, with the dissenter anticipating a larger hike.

Otherwise, currency markets paused for breath on Wednesday as the dollar largely held onto recent gains against most peers on the back of rising Treasury yields. However, the greenback did manage to edge up marginally to hit a four-and-a-half-year top of 115.22 yen.



Source: Thomson Reuters Refinitiv

Domestic Markets

The South African rand slipped further on Tuesday, trading near a one-year low, as the dollar held firm on bets for U.S. interest rate increases after Federal Reserve Chair Jerome Powell was nominated for a second term. At 1526 GMT, the rand traded at 15.8875 against the dollar, roughly 0.2% weaker than its previous close.

U.S. President Joe Biden on Monday nominated Powell over another candidate who markets considered more dovish, reinforcing market expectations of U.S. rate rises next year. Higher rates in developed countries tend to drain capital away from higher-yielding but riskier emerging markets such as South Africa.

Riskier assets have also been shaken up over recent sessions amid surging COVID-19 cases in Europe and renewed curbs, dousing investor hopes of a quicker recovery in consumption and economic growth worldwide.

A leading South African business cycle indicator dipped in September, data released on Tuesday showed, but it had little impact on the rand.

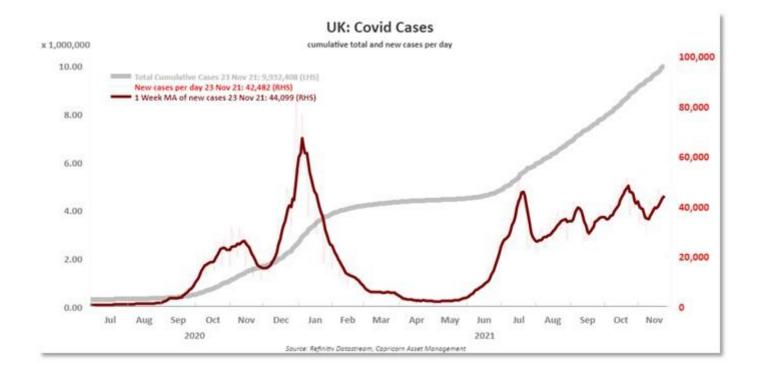
The government's benchmark 2030 bond weakened on Tuesday, with the yield up 9 basis points to 9.685%, extending a price fall from a day earlier.

Shares on the Johannesburg Stock Exchange (JSE) rose for a second consecutive day and both major indexes closed at their highest yet as recovery in mining and local financial companies held the momentum. The JSE bucked a global trend where most major indexes either fell or stayed muted as concerns over Powell's nomination stoked concerns of higher interest rate, which would make the cost of capital dearer.

The blue-chip index of top 40 companies ended up 0.28% to 64,566 points while the benchmark allshare index was at 71,015 points. The resources index, which represents, amongst others, a basket of gold and platinum companies, gained over 1.5%.

Corona Tracker

| GLOBAL CASES SOURCE - REUTERS | | 24-Nov-2021 | 4:35 | |
|----------------------------------|--------------------|-------------|--------------|--|
| | Confirmed Cases | New Cases | Total Deaths | |
| GLOBAL | 258,241,494 | 433,826 | 5,419,587 | |



Source: Thomson Reuters Refinitiv

Never forget the three powerful resources you always have available to you: love, prayer, and forgiveness. H. Jackson Brown, Jr.

Market Overview

| MARKET INDICATORS (Thomson Reute | rs) | | | 24 No | wember 202 |
|----------------------------------|--------|------------|------------|-------------------------------|---|
| Money Market TB Rates % | | Last close | Difference | Prev close | Current Spo |
| 3 months | 4 | 4.36 | -0.018 | 4.38 | and the second se |
| 6 months | | 5.03 | -0.005 | 5.04 | 5.0 |
| 9 months | P | 5.43 | 0.014 | 5.42 | 5.4 |
| 12 months | 1 | 5.54 | 0.007 | 5.53 | 5.5 |
| Nominal Bond Yields % | - | Last close | Difference | Prev close | Current Spo |
| GC22 (Coupon 8.75%, BMK R2023) | 1 | 4.63 | 0.030 | 4.60 | |
| GC23 (Coupon 8.85%, BMK R2023) | - | 6.51 | 0.030 | 6.48 | |
| GC24 (Coupon 10.50%, BMK R186) | 1 | 7.66 | 0.050 | 7.61 | |
| GC25 (Coupon 8.50%, BMK R186) | - | 7.89 | 0.050 | 7.84 | |
| GC26 (Coupon 8.50%, BMK R186) | 1 | 8.86 | 0.050 | 8.81 | |
| GC27 (Coupon 8.00%, BMK R186) | - | 9.10 | 0.050 | 9.05 | |
| GC30 (Coupon 8.00%, BMK R2030) | 1 | 10.56 | 0.070 | 10.49 | |
| GC32 (Coupon 9.00%, BMK R213) | 1 | 11.33 | 0.090 | 11.24 | |
| GC35 (Coupon 9.50%, BMK R209) | 1 | 11.89 | 0.090 | 11.80 | |
| GC37 (Coupon 9.50%, BMK R2037) | 1 | 12.54 | 0.085 | 12.45 | |
| GC40 (Coupon 9.80%, BMK R214) | 1 | 13.28 | 0.060 | 13.22 | |
| GC43 (Coupon 10.00%, BMK R2044) | - | 13.53 | 0.085 | 13.45 | |
| GC45 (Coupon 9.85%, BMK R2044) | 4 | 13.51 | 0.085 | 13.42 | |
| GC48 (Coupon 10.00%, BMK R2048) | - | 13.53 | 0.085 | 13.45 | |
| GC50 (Coupon 10.25%, BMK: R2048) | (A) | 13.76 | 0.085 | 13.68 | |
| Inflation-Linked Bond Yields % | | Last close | Difference | | Current Sp |
| | 2 | 3.95 | | 3.95 | |
| GI22 (Coupon 3.55%, BMK NCPI) | E | | 0.000 | | |
| GI25 (Coupon 3.80%, BMK NCPI) | E) | 3.94 | 0.000 | 3.94 | |
| GI27 (Coupon 4.00%, BMK NCPI) | E) | 4.99 | 0.000 | 4.99 | |
| GI29 (Coupon 4.50%, BMK NCPI) | E) | 6.20 | 0.000 | 6.20 | |
| GI33 (Coupon 4.50%, BMK NCPI) | E) | 7.96 | 0.000 | 7.96 | |
| GI36 (Coupon 4.80%, BMK NCPI) | Ð | 8.18 | 0.000 | 8.18 | |
| Commodities | | Last close | Change | Prev close | Current Sp |
| Gold | | 1,790 | -0.85% | 1,805 | 1,79 |
| Platinum | | 969 | -4.20% | 1,012 | 98 |
| Brent Crude | P | 82.3 | 3.27% | 79.7 | 82 |
| Main Indices | | Last close | Change | Prev close | Current Sp |
| NSX Overall Index | P | 1,511 | 0.46% | 1,504 | 1,51 |
| ISE All Share | P | 71,015 | 0.21% | 70,866 | |
| SP500 | Ŷ | 4,691 | 0.17% | 4,683 | |
| FTSE 100 | P | 7,267 | 0.15% | 7,255 | |
| Hangseng | J. | 24,652 | -1.20% | 24,951 | |
| DAX | alla . | 15,937 | -1.11% | 16,116 | |
| ISE Sectors | - | Last close | Change | - | Current Sp |
| Financials | JL | 14,068 | -0.17% | 14,092 | and the second second second |
| Resources | ~ | 66,659 | 1.64% | 65,586 | |
| Industrials | | 94,355 | -0.58% | 94,905 | |
| Forex | | Last close | | ALC: NOT THE REAL PROPERTY OF | Current Sp |
| N\$/US dollar | | | Change | | |
| | -11 | 15.82 | 0.58% | 15.73 | |
| N\$/Pound | PIP . | 21.16 | 0.42% | 21.07 | |
| N\$/Euro | PP | 17.79 | 0.69% | 17.67 | |
| US dollar/ Euro | P | 1.125 | 0.11% | 1.123 | |
| | | Namibia | | RSA | |
| Interest Rates & Inflation | | Nov21 | Oct 21 | Nov 21 | Oct 21 |
| Central Bank Rate | Ð | 3.75 | 3.75 | 3.75 | 3.50 |
| Prime Rate | 1 | 7.50 | 7.50 | 7.25 | 7.00 |
| | | Oct 21 | Sep 21 | Oct 21 | Sep 21 |
| Inflation | T | 3.6 | 3.5 | 5.0 | 5.0 |

Notes to the table:

- The money market rates are TB rates
- "BMK" = Benchmark
- "NCPI" = Namibian inflation rate
- "Difference" = change in basis points
- Current spot = value at the time of writing
- NSX is the Overall Index, including dual listeds

Source: Thomson Reuters Refinitiv

Important note: This is not a solicitation to trade and CAM will not necessarily trade at the yields and/or prices quoted above. The information is sourced from the data vendor as indicated. The levels of and changes in the yields need to be interpreted with caution due to the illiquid nature of the domestic bond market.



W Bank Windhoek

For enquiries concerning the Daily Brief please contact us at

Daily.Brief@capricorn.com.na

Disclaimer

The information contained in this note is the property of Capricorn Asset Management (CAM). The information contained herein has been obtained from sources which and persons whom the writer believe to be reliable but is not guaranteed for accuracy, completeness or otherwise. Opinions and estimates constitute the writer's judgement as of the date of this material and are subject to change without notice. This note is provided for informational purposes only and may not be reproduced in any way without the explicit permission of CAM.

A member of **W** Capricorn Group